Cover: Suwa Lake Fireworks Festival, Kirigamine Heights

#### Tourism Section of the Economic Department of Suwa City

1-22-30 Takashima, Suwa City, Nagano Pref. TEL+81-266-52-4141 FAX+81-266-58-1844 http://www.city.suwa.lg.jp/

#### Suwa Tourist Association

4-1-43 Kogandori, Suwa City, Nagano Pref. TEL+81-266-52-2111 FAX+81-266-58-1844 http://www.suwakanko.jp/

#### **Tourist Information Center**

In front of Kamisuwa Station, JR Chuo Line TEL+81-266-58-0120 FAX+81-266-53-4126

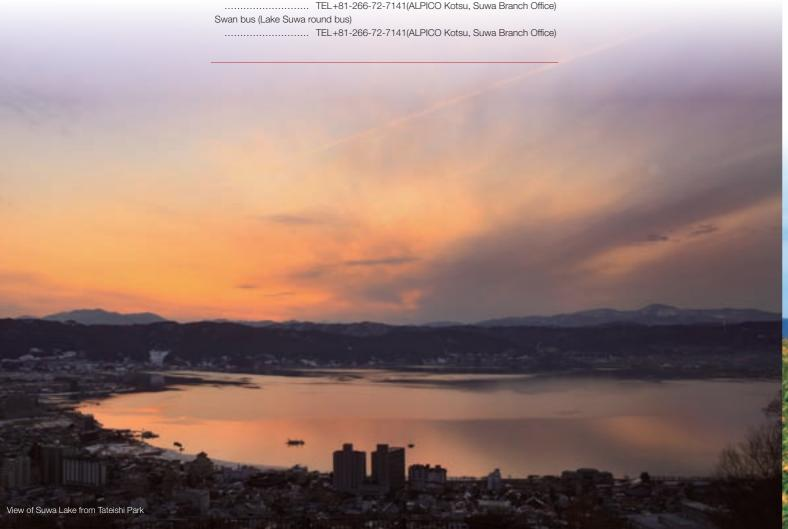
#### Suwa Lake Hot-spring Hotel Association

1-1662 Kamigawa, Suwa City, Nagano Pref. TEL+81-266-52-7155 FAX+81-266-58-9613

#### ■Transportation

#### 《Highway express buses》

* 5 * 7 * 1 * * * * * * * * * * * * * * * *
Chuo Highway Express Bus Reservation Center TEL +81-266-57-3131
Tokyo Reservation Center
Osaka Reservation Center
《Trains》
JR Chuo Line, Kamisuwa Station TEL +81-266-52-0236
《Taxies》
Suwa Kotsu
Daiichi Kotsu
ALPICO Taxi, Suwa
《Fixed-route buses》
ALPICO Kotsu, Suwa Branch Office, Chino Service Office TEL+81-266-72-7141
Karinchan bus (City round bus)
TEL+81-266-72-7141(ALPICO Kotsu, Suwa Branch Office)
Swan bus (Lake Suwa round bus)



# **NAGANO** Suwa Visitors Guide

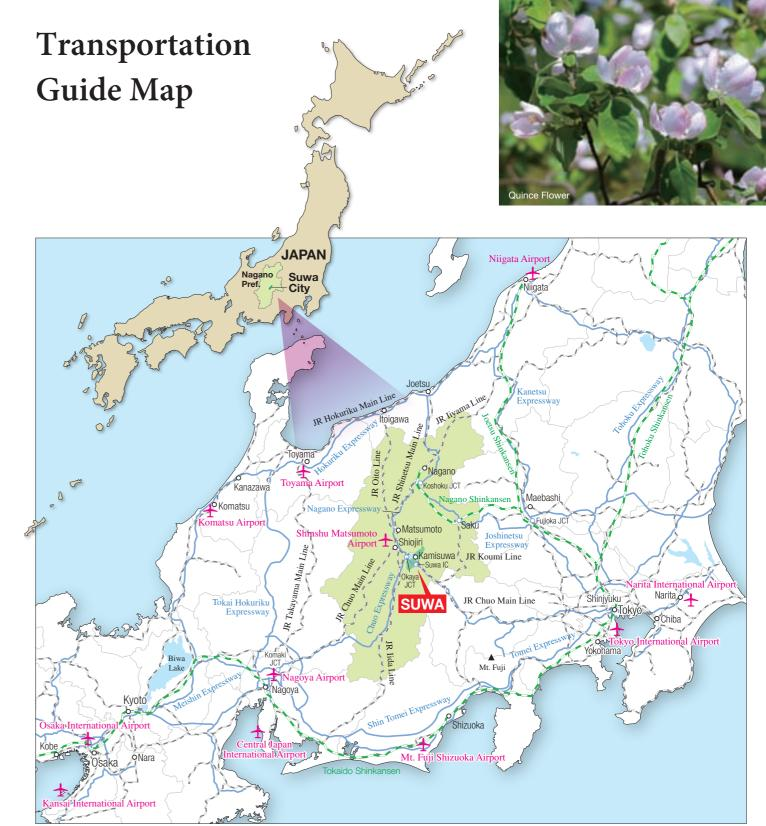






# The place where you can play with the waves, play with the wind, and relax in a hot spring. Welcome to Suwa City, an oasis of beauty.

Suwa City is located in the central part of Nagano Prefecture
and looks out onto the tranquil and abundant waters of Suwa Lake.
Highly therapeutic hot springs can be found along the shore of the lake,
and the town has been known from long ago as "Kamisuwa Onsen,"
one of the most prominent hot-spring villages in Japan.
Various leisure activities such as fishing and other lake activities can also be enjoyed at Suwa Lake.
Rare alpine plants can be found blooming in the Kirigamine Heights, which is located at an altitude of 1,600 meters.
In the quiet townscape, traces remain of the castle town that was once ruled by the Takashima clan,
and Suwa Taisha, the main shrine of Suwa Shrine is enshrined,
creating an atmosphere where you can feel the presence of history.
Enjoy playing sports or visiting museums in Suwa's refreshing climate.
There are also spectacular fireworks displays and festivals.
You'll always find a refreshing experience in Suwa.



#### Access to Suwa City









A sparkling scene. Let the fleeting sparks of light leave an imprint on your heart.



Suwa Lake Fireworks Festival

Proud to be one of Japan's largest fireworks festivals, the Suwa Lake Fireworks Festival is one of the city's colorful summer features. Forty-thousand fireworks create flowers of light in the night sky and the lake surface. With mountains in all four directions creating echoes of the exploding fireworks, the force of the sound is also amazing. The festival is held on August 15 every year.



**National New Fireworks Competition** 

This competition is held on the first Saturday of September. Fireworks of every color brilliantly illuminate the early-autumn sky.





Summer Night Fire Festival mapB-3

Fireworks are displayed every night from the shore of Suwa Lake from August to early September. The show lasts about 15 minutes. Why not leisurely enjoy the large colorful flowers of light?



Blessed with a beautiful view which overlooks Suwa Lake Lakeside Park also has monuments

and sculptures, making it a popular spot to visit. There's also a "Lakeside Park Footbath" nearby, where you can relax and sooth your tired feet.



Pleasure Cruisers and Boats

Pleasure cruisers and boats crowd Suwa Lake. Take a tour of Suwa Lake enveloped in the liberating feeling of the amazing landscape. Refer to page 17 for details.



Amphibious Sightseeing Bus

Take a lap around Suwa Lake in the newest attraction, the Amphibious Sightseeing Bus. Experience the mysterious feeling of being in a bus and being extremely close to the surface of the lake. Refer to page 17 for details.



#### Jogging Road

Stay overnight at the Kamisuwa Onsen, and go walking or take a stroll while gazing at Suwa Lake. Afterwards, make sure to relax and unwind in the hot spring.




Suwa Lake is well known as a prominent pond smelt fishing spot. In the winter, pond smelt fishing in dome boats covered in plastic sheets is popular. Refer to page 17 for details.



#### **Omiwatari**

In mid-winter, when the entire surface of Suwa Lake turns into a sheet of ice and it gets extremely cold at night, the ice cracks with a thunderous roar, and the cracks rise up like mountains. This phenomenon has become rare in recent years with the



#### **Footbath**



#### Lakeside Park Footbath

You can enjoy this footbath while gazing out at Suwa Lake. Located next to the Lake Suwa Geyser Center, up to 40 people can be seated at once. Make sure to stop by this footbath when visiting the Lakeside Park.

#### Kamisuwa Station Footbath mapB-2

In Suwa City, which is blessed with hot springs, you can even enjoy a footbath on a train platform. The footbath found on the platform in Kamisuwa Station is available for use with a train ticket or a platform ticket. Casually soak your feet while waiting for the train to arrive and rejuvenate your tired travelling feet.



#### Jinguji Footbath mapF-2

The footbath built in the Suwa City Museum is well-known as an oasis for Suwa citizens. Close to Suwa Taisha Kamisha, many visitors enjoy taking a footbath after visiting the



#### Lake Suwa Geyser Center mapA-2

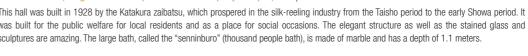
Here, you can enjoy the sight of a dynamic geyser. The "Suwa Filming Location Review Exhibit" is on display on the 2nd floor, and photographs and material on "Suwa Lake Fireworks" are on display on the 3rd floor where the view is also spectacular.



Katakurakan (designated as an Important Cultural Property of Japan) mapB-2

This hall was built in 1928 by the Katakura zaibatsu, which prospered in the silk-reeling industry from the Taisho period to the early Showa period. It was built for the public welfare for local residents and as a place for social occasions. The elegant structure as well as the stained glass and sculptures are amazing. The large bath, called the "senninburo" (thousand people bath), is made of marble and has a depth of 1.1 meters.







Bath room (Romance) Suwakko Land mapC-4

Suwakko Land stands on the lakeside of Suwa Lake. There are two bath rooms equipped with a wide range of baths, from cave baths, sleeping baths, to cascading baths. The bath rooms switch between men's and women's on a weekly basis.

Indoor pool 10:00-21:00 Refreshment corner 11:00-20:00 Outdoor pool 10:00-20:00 Mallet golf course 5:00-19:00 (Other services available depend on the facility and season.)

Davs closed: Every Thursday



#### Highway Onsen Suwako map D-4

A hot-spring bath house built in the Suwa Lake service area of the Chuo Expressway The first hot-spring bath house in Japan located in a service area. Situated on elevated ground, a bird's-eye view can be seen from the bath room, helping to sooth any fatigue from driving - one of the reasons for its popularity.

●Hours: 10:00-21:00 ●Open 365 days



Drinkable Hot Spring Water mapF-3

Located close to the main shrine of the Suwa Taisha Kamisha, this alkaline hot spring is colorless and transparent and the temperature of the spring source is approximately 60 degrees Celsius. It is said to be therapeutic for chronic digestive diseases and constination.

# Colorful grasslands. Another world created by a tapestry of flowers, greenery, and sky. In the area from Mount Kurumayama to Mount Washigamine, gentle ups and downs continue in the Kirigamine Heights. Seasonal alpine plants including Japanese azalea, Nikkokisuge (Hemerocallis middendorffii var. esculenta), and gypsy roses, add a variety of colors to the green grassland. Come visit this place for a panoramic view of Japan's famous mountains -Mount Fuji, the Alps, and the Yatsugatake Mountains.



Since a strong ascending current is generated over the whole area,

the Kirigamine Heights is also perfect for glider flights. It is known as the birthplace for glider flights in Japan.

Yashimagahara Marsh mapB-1

Yashimagahara Marsh was formed after approximately 12,000 years of plants accumulating after dying without decaying. At an altitude of 1,630 meters, it is a highland marsh located in the southernmost region of Japan. Designated as



Ikenokurumi Odoriba Marsh mapC-1

Along with Kurumayama Marsh and Yashimagahara Marsh, this is one of the three major marshlands of Kirigamine. Designated as a natural treasure of Japan, Odoriba Marsh is an extremely rare marsh where there are both high moors and low moors. In the pond in this marsh, you can see a rare phenomenon called "yachibozu," which is caused by sedge roots being lifted up.



Geranium yesoemses (Best time to visit: July and August)



Adenophora triphyllas (Best time



Gypsy roses (Best time to visit: August and September)



Gentians (Best time to visit:



Yashima Heights





Japanese azaleas (Best time to visit: June and July)





You will find information on the nature, culture, and history of the Kirigamine Heights, as well as information the animals and plants that live there. In addition to the distribution of information on walking trails and maps, learning courses on protecting beautiful and precious nature and nature observation meetings are also held.



and dynamic mountains, can safely be enjoyed not only by

beginners and intermediate levels skiers, but the whole family. Even small children can enjoy skiing freely. After skiing and snowboarding, be sure to warm up your body in the Kirigamine Onsen which springs out from 1,500 meters underground. In the summer, take the lift up to the top and enjoy the 360-degree panoramic view.



Musho Tower (fog-bell) mapC-1

Musho Tower, the symbol of Kirigamine Heights, was formerly used to inform hikers of the direction with the ring of its bell on days with thick fog. The 360-degree panoramic view from here is a spectacular sight.




Glider Fureai Center mapC-1

Built in Kirigamine Heights to commemorate the first glider flight in Japan. You will find information on the history of gliders and displays of models. There is even a mini-theater where you can experience a flight simulation. Come and experience the allure of gliders.



Highlands

A cross-country course at an altitude of 1,600 meters. There is a 4-km course and a 3-km course, and the difference in elevation is about 30 meters. Marathon runners who participated in the Olympic Games have trained on this course. In the winter, it is used as a crosscountry skiing course.







Honmiya treasure bronze bell

Suwa Taisha (Grand Shrine) mapF-2

Suwa Taisha, the main shrine of Suwa Shrine which has over 10,000 shrines nationwide, is enshrined divided into two "sha" (shrines) and four "miya" (shrines), the Kamisha Honmiya (Suwa City), Maemiya (Chino City), Shimosha Akimiya and Harumiya (both in Shimosuwamachi). The deity enshrined at the Kamisha is the Takeminakata no kami, and was worshipped in ancient times as the god of wind, the god of water, and the god of farming and hunting. Built in what is called the Suwa architectural style where an inner shrine is not built, the shrine buildings and sacred treasures are designated as Important Cultural Properties of Japan, and the shrine forest is designated as natural treasure of the prefecture and city.

zuika-hachiryo-kyo mirro

Suwa Taisna Kamisna Maemiya (Chino City)



Suwa Taisha Shimosha Akimiya (Shimosuwamachi)



Suwa Taisha Shimosha Harumiya (Shimosuwamachi











#### Onbashira Festival

Held every six years (in the years of the Tiger and Monkey), the Onbashira Festival is carried out by the shrine parishioners of the Suwa Taisha. All 220,000 people of the Suwa region take part in this grand festival. It is well known as one of the nation's great festivals due to its overwhelming energy and scale. Suwa Taisha shrine parishioners join together to cut giant 12-ton fir trees from the mountain, and then pull them into town, finally setting them up in all four corners surrounding each of the main buildings of the Kamisha and Shimosha. The next time this festival will be held in 2016 (the year of the Monkey).





Suwa Takashima Castle mapC-2

Takashima Castle was built around 1598 by Takayoshi Hineno, one of Hideyoshi Toyotomi's subjects. At the time the castle was built, it was called the "Floating Castle of Suwa" as it was an impregnable fortress with the water of Suwa Lake coming right up to the castle and playing the role of a trench. The current donjon was reconstructed in 1970. Reference materials on the local area and Takashima Castle can be found on the 1st and 2nd floors, and the 3rd floor is used as an observation room. The castle grounds are also famous as a popular spot for viewing cherry blossoms and wisteria.

- $\bullet$  Hours: April to September  $\,$  9:00-17:30, October to March  $\,$  9:00-16:30  $\,$
- Days closed: December 26 to 31, second Thursday of November


## A tranquil moment to get acquainted with masterpieces.

In an environment marked by a climate that produced many cultural figures, there are many unique museums in Suwa City. At each museum, you'll be greeted by brilliant masterpieces created by local artists as well as well-known artists from Japan and all across the world. In addition to the main collection, the building itself is a unique piece of art. When touring around the museums, be sure to take your time

getting acquainted with each piece and enjoy your unhurried art stroll.

# Art and Culture

Munehide Hosokawa "Tori-ga-tomatta"



#### Taizi Harada Museum of Art mapC-3

Here, you will find on display the artwork of painter Taizi Harada, who is from Suwa City. Enjoy the "World of Taizi Harada," a collection of paintings depicting everyday life of people who live

modestly, created from material gathered from all over Japan under the theme of Japan's old hometowns. You will feel the houndless love he had for his subjects. In the museum, there's also a tearoom that overlooks Suwa Lake.

- Museum hours: 9:00-17:00
- Days closed: Mondays from November to April (Open on holidays), End of year and New Year holidays, period between exhibitions
- ●TEL +81-266-54-1881





Émile Gallé "Hitoyotake-lamp (ink cap mushroom lamp)"

#### Kitazawa Museum of Art mapA-2

Elegant glass artwork from the art nouveau to art deco periods and modern Japanese-style paintings are on display. In the exhibition room on the 1st floor, a collection of 50 or so of French decorative art pieces with a focus on artworks of genius glass artist Emile Galle is always on display. On the 2nd

floor, you will find masterpieces created by the leading masters of Japanese-style paintings of today, such as Kaii Higashiyama.

- ●Museum hours: April to September 9:00-18:00 (Last admission 17:30), October to March 9:00-17:00 (Last admission 16:30)
- Days closed: Wednesdays from December to March (Open on holidays, End of year and New Year holidays) period between exhibitions
- ●TEL +81-266-58-6000







Munehide Hosokawa "Ohi-zo No. 1"

#### Suwa City Museum of Art mapB-2

In 1956. Suwa City Museum of Art was the first public museum to open in Nagano Prefecture. and in 2011 the elegant building became a registered tangible cultural property. The museum collection is a diverse with Japanese-style paintings, Western-style paintings, woodblock prints,

sculptures, artifacts, and calligraphy, created by artists including Seiji Togo, Sosen Mori, and Auguste Rodin. The collection of works by local artists is particularly impressive.

- Museum hours: 9:00-17:00 (Last admission 16:30)
- Days closed: Mondays, day after national holidays, End of year and New Year holidays, period between
- ●TEL +81-266-52-1217



Suwa City Museum mapF-2

(Jomon era)

The history and characteristics of Suwa Shinko (Suwa belief), such as the Onbashira Festival and "Omiwatari" (the mountain range of ice forming on Suwa Lake in the winter), are introduced here. Many rare cultural assets, including Nagano Prefectural treasures from the Old Stone Age,

as well as movies and traditional anime, butterflies of the world, and special exhibitions can be viewed. Activities and footbaths can also

Water bird shaped ash glaze pottery

- Museum hours: 9:00-17:00 (Last admission 16:30) Days closed: Mondays, day after national holidays, End of year holidays
- ●TEL +81-266-52-7080





#### Sunritz Hattori Museum mapA-2

A collection consisting of more than 600 pieces of ancient and present-day Japanese and Oriental paintings, calligraphy works, and artifacts, as well as present-day Western paintings. Centering on tea utensils, such as the national treasure created by Koetsu Honami, the "Shiro-raku-chawan-meifujisan" (only exhibited once a year; inquire for information on the time of year), many important

cultural properties and art treasures can be viewed. These are displayed sequentially, several times a year in special exhibitions. As for Western paintings, the collection includes the works of artists such as Renoir and Chagall.

- Museum hours: 9:30-16:30
- Days closed: Mondays (Open on holidays), End of year and New Year holidays, period between exhibitions

●TFL +81-266-57-3311





Émile Gallé "French rose"

#### Suwa Garasunosato (Kitazawa Museum of Art, Annex) mapC-4

Carefully collected pieces from the three large collections of the most famous glasswork artists, Galle, Dohm, and Lalique, are on display at this museum. There's also a workshop where you can

experience making "tombo dama" (glass beads), a glass shop which boasts being one of Japan's largest, and a restaurant that overlooks Suwa Lake.

- Museum hours: April to October 9:00-18:00 (Last admission 17:30), November to March 9:00-17:00 (Last admission 16:30)
- Davs closed: Period between exhibitions (Suwa
- Garasunosato: open 365 days) ●TFL +81-266-57-2100



# Don't just watch! Why not experience the fun of Suwa yourself?

In Suwa City there are numerous breweries which manufacture traditional Japanese sake. You can tour these breweries and also taste the sake made there. You can also experience creating glassworks and fishing on Suwa Lake. A variety of activities have been prepared to bring even more enjoyment to your trip.



#### Strawberry Picking

#### Suwako Strawberry Farm mapC-4

Large sweet strawberries that'll get you smiling once you try one. All-vou-can-eat for 30 minutes. Be sure to try these carefully grown, sweet strawberries with friends or family.



- Visit/Activity description: Strawberry picking
- ●Rates: Feb. 1 to Mar. 31: 1,500 yen (7 years old and older), 1,000 yen (3 to 6 years old) / Apr. 1 to May 10: 1,200 yen (7 years old and older), 1,000 yen (3 to 6 years old) / May 11 to May 31: 1,000 yen (7 years old and older), 800 yen (3 to 6 years old) / Jun. 1 to Jun. 30: 700 yen (3 years old and older) \* Admission is free for children younger than 3 years old.
- Group rates: Inquiry required
- ●Business hours: 10:00-15:00 ■Time required: 30 minutes
- Regular holiday: Basically open 365 days
- Capacity: 40 people
- Available guidance languages: Japanese, Chines Other: Please make reservations at least 3 days before the day of your visit. \*Depending on the
- circumstances, you may not be able to enter the
- Activity address: 3033 Toyoda, Suwa City
- Transportation: 15 minutes by car from JR Chuo Line Kamisuwa Station, 15 minutes by car from the Suwa Interchange on the Chuo Expressway
- Parking lot: 40 standard-sized cars, 10 large-sized buses
- ■Inquiries: TEL+81-266-53-5533

http://www.ja-suwa.iijan.or.jp/kannai\_main/nousan/tokusan/h2312\_nousan.html



#### Soba Noodle Making

#### Shinshu Suwa Soba Noodle Making School mapF-3

Why not experience the Japanese traditional food culture of making soba noodles with family or friends? This is the only place in Suwa City where you can make your own soba noodles and eat them too.



- ■Visit/Activity description: Experience making and tasting soba noodles
- ●Rates: 1 person: 2,600 yen for 1 bowl, Several people: 2,600 yen for 1 bowl+1,300 yen for each additional person
- OGroup rates: More than 20 people (ages 6 to 18): 1.050 ven for 1 bow (per person)
- Business hours: Normally from 11:00 Other sessions held as necessary ●Time required: 2 to 2.5 hours
- Open 365 days
- Capacity: 100 people
- Available guidance languages:
- Other: Please make sure that a simultaneous interpreter accompanies you
- Activity address: 465-3 Nakasu. Suwa City
- Transportation: 10 minutes by car from Kamisuwa Station or Chino Station on the JR Chuo Line, 5 minutes by car from the Suwa Interchange on the Chuo Expressway
- Parking lot: 40 standard-sized cars, 4 large-sized buses ●Inquiries: TEL+81-266-52-1245

http://www.takayamaseihun.co.ip/home-new.html



### Sake brewery visit

#### Reijin Brewery mapC-1

This brewery was established in 1789. Using carefully selected brewer's rice and the underground water of the Kirigamine Heights, we continue our pursuit for the essence of Japanese sake.

- Visit/Activity description: Sake brewery visit and souvenirs
- Rates: Visiting is free. Souvenirs can be purchased at the shop.
- Business hours: Weekdays 8:30-17:00; Saturdays, Sundays and National holidays: 10:00-15:00
- ●Time required: 30 minutes ●Irregular holidays
- Capacity: 10 people Available guidance languages: Japanese Other: Please make reservations by phone in advance. We ask that calls be made in Japanese. When visiting the brewery, please make sure that there is someone in your group who can act as a



- Activity address: 2-9-21 Suwa, Suwa City
- Transportation: 8 minutes walk from JR Chuo Line Kamisuwa Station 10 minutes by car from the Suwa Interchange on the Chuo Expressway
- Parking lot: 6 standard-sized cars, 2 large-sized buses
- Inquiries: TEL+81-266-52-3121 http://www.reiiin.biz/

#### Ito Brewery (Yokobue) mapC-2

Suwa is the home of five sake breweries. Come hear the easy-to-understand explanation of how Suwa's chief brewers create Japanese sake from the best brewer's rice and brewing water. Seasonal sweets are also available.

- Visit/Activity description: Brewery tour and shopping
- Rates: Visiting is free. Souvenirs can be purchased at the shop.
- Business hours: Weekdays 8:30-17:00; Saturdays, Sundays and National holidays: 10:00-17:00
- Time required: 40 minutes 

  holiday: December 31-January 3 Capacity: 20 people
- Available guidance languages: Japanese, English
- Other: Please make reservations at least 10 days before the day of your visit. When visiting the brewery please make sure that there is

someone in your group who can act



- Transportation: 10 minutes walk from JR Chuo Line Kamisuwa Station 10 minutes by car from the Suwa Interchange on the Chuo Expressway
- Parking lot: 2 standard-sized cars, 2 large-sized buses
- Inquiries: TEL+81-266-52-0108 http://www.vokobue.co.ip/

#### Maihime Brewery mapC-1

"Valuing swelling and mildness to create sake with a deep flavor" We take extra care when selecting the ingredients and carefully create sake using traditional techniques.

- Visit/Activity description: Sake brewery visit and souvenirs
- Rates: Visiting is free. Souvenirs can be purchased at the shop. ●Hours open: 9:00-16:00(End of October to end of March)
- ●Time required: 60 minutes open 365 days
- Capacity: 10 people
- Available quidance languages: Japanese
  - Other: Please make reservations at least a week before the day of your visit. When visiting the brewery, please make sure that there is someone in your group who can act as a simultaneous interpreter.





- Activity address: 2-9-258 Suwa. Suwa City
- ■Transportation: 8 minutes walk from JR Chuo Line Kamisuwa Station. 10 minutes by car from the Suwa Interchange on the Chuo Expressway
- Parking lot: 3 standard-sized cars, 1 large-sized buses
- ●Inquiries: TEL+81-266-52-0078 http://www.maihime.co.jp/



#### Suwa Garasunosato mapC-4

How about making a one-of-a-kind glass seal (stamp) or paperweight? There's a large glass shop inside, perfect for looking for souvenirs.



- Rates: Glass seals from 2,625 yen, Glasses from 2,415 yen, Paperweights from 1,575 yen, Beads experience from 1,575 yen
- Business hours: 10:00-16:30 ■Time required: 30 minutes.
- Open 365 days
- Capacity: 20 people (Depends on the type of
- Available guidance languages: Japanese
- Other: Please make sure that a simultaneou interpreter accompanies you
- Activity address: 2400-7 Toyoda, Suwa City
- ●Transportation: 12 minutes by car from JR Chuo Line Kamisuwa Station, 18 minutes by car from the Suwa Interchange on the Chuo Expresswa
- Parking lot: 220 standard-sized cars, 20 large-sized buses
- ■Inquiries: TFI +81-266-57-2000 http://www.garasunosato.com/





Activity address: 4-39 Okita-machi, Suwa City

Other: Please make sure that a simultaneou interpreter accompanies vou

Available quidance languages: Japanese

Business hours: May to December 9:00

16:10 November to January 9:00-15:00

Time required: 1 hour 10 minutes (25 minute

under 500 vem (no seats)

Onen 365 days

Capacity: 36 people

Suwakoen mapB-3

3-12) 360 ven Inquiry required

●Time required: 30 minutes

Transportation: 12 minutes by car from JR Chuo Line Kamisuwa Station. 1 minutes by car from the Suwa Interchange on the Chuo Expressway

●Rates: Adults 2,000 yen; Students 1,800 yen; Children ages 2-12 1,500 yen; Children ages 2 and

Parking lot: 240 standard-sized cars. 30 large-sized buses.

Visit/Activity description: Tour of Suwa Lake in a pleasure cruiser

Rates: Adult ticket: 800 ven: Child (ages 4-12) ticket: 400 ven

OGroup rates: Group over 15 people Adults 720 yen; Children (ages

\* Admission is free for children vounger than 3 years old.

Business hours: 9:20-16:20 (Service once every hour

Days closed: Days with stormy weather, January to

Amphibious bus

Japan Land and Water Sightseeing mapF-2

Experience the mysterious sensation of running on land

and water on the amphibious bus and enjoy the Suwa Lake Exploration Duck Tour. Take a tour of Suwa Lake

Visit/Activity description: Suwa Lake Exploration Duck Tour on an amphibious bus

while getting an up-close view of the lake's surface.

●Inquiries: TEL+81-266-75-2650 http://www.japan-ducktour.com/index.php



#### Suwako Sightseeing Ship How about taking a leisurely tour of Nagano Prefecture's largest lake, Suwa Lake? The special experience of feeling at one with the nature in Suwa awaits you. Mount Fuji can sometimes be seen in the distance on clear days.

#### Suwa Lake Sightseeing Steamship mapB-3

- Visit/Activity description: Tour of Suwa Lake in a pleasure cruiser Rates: Adult ticket: 800 ven: Child (ages 3-12) ticket: 400 ven
- Group rates: Group over 20 people Adults 720 yen; Children (ages 3-12) 360 ven Inquiry required
- Business hours: 9:30-16:00
- ●Time required: 30 minutes
- ●Days closed: Days with stormy weather, Service available on Saturdays and Sundays only from December to mid-March. Service is suspended when Suwa Lake is frozen over
- Capacity: 180 people
- Available guidance languages: Japanese



- Activity address: 3-1-27 Konandori, Suwa City.
- Transportation: 8 minutes walk from JR Chuo Line Kamisuwa Station, 15 minutes by car from the Suwa
- ●Parking lot: 40 standard-sized cars, 2 large-sized buses
- ●Inquiries: TEL+81-266-52-0739 http://www.suwako-kanko.com/vuransen/index.html

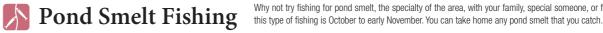
- Transportation: 13 minutes walk from JR Chuo Line Kamisuwa Station. 15 minutes by car from the Suwa
- ■Parking lot: 10 standard-sized cars, 2 large-sized buses



#### Activity address: 5-2-10 Kogandori, Suwa City

- ●Inquiries: TEL+81-266-52-1625 http://homepage3.niftv.com/suwakoen/

Why not try fishing for pond smelt, the specialty of the area, with your family, special someone, or friends? The best time for



#### Suwa Lake Sightseeing Steamship mapB-3

- Visit/Activity description: Pond smelt fishing in a dome-shaped boat at Suwa Lake
- ■Rates: 5.000 ven ●Business hours: 7:00-15:00

Capacity: 40 people

- Time required: One day
- Days closed: Days with stormy weather, when Suwa Lake is frozen over
- Available guidance languages: Japanese Other: Please make sure that a simultaneous



- Activity address: 3-1-27 Kogandori, Suwa City
- Transportation: 8 minutes walk from JR Chuo Line Kamisuwa Station, 15 minutes by car from the Suwa Interchange on the Chuo Expressway
- Parking lot: 40 standard-sized cars. 2 large-sized buses
- ●Inquiries: TEL+81-266-52-0739 http://www.suwako-kanko.com/wakasagi/index.html



# OVisit/Activity description: Pond smelt fishing in a dome-shaped

#### Suwa Lake Fishing Boat Center map B-3

- boat at Suwa Lake Rates: Adult 3.500 ven. Children ages 15 and under 1.500 ven
- ●Business hours: 7:00-15:00
- Time required: 2 hour Davs closed: April to mid-September, when Suwa
- Lake is frozen over



 Available guidance languages: Japanese Other: Please make sure that a simultaneou



- Activity address: 1792-375 Shibusaki, Suwa City
- Transportation: 13 minutes walk from JR Chuo Line Kamisuwa Station, 15 minutes by car from the Suwa Interchange on the Chuo Expresswa
- Parking lot: 50 standard-sized cars, 5 large-sized buses
- ●Inquiries: TEL+81-266-52-1199 http://homepage3.nifty.com/suwakoen/fishing.html











In Suwa, where the temperature difference is extreme and the water and air are clean, miso production has flourished since long ago. Miso that is produced in an environment suited for miso production has a mild taste and good flavor. It boasts a top-class share nationwide. Be sure to try Suwa's miso. You'll find that it's a little different from the rest.



#### Pond smelt and eel

Dishes including carefully and slowly prepared sweet-boiled dishes and crisp and aromatic deep-fried dishes made from the produce of the lake, such as pond smelt and river prawn, carp, and crucian carp, have a gentle flavor that's also enjoyable as a side dish for sake. High in calcium, it also makes a great snack for children. You'll also find restaurants that are well-know for their eel dishes.

# Local produce and the taste of Suwa.

Situated in a blessed natural environment, Suwa City is has a variety of nationally well-known specialties such as its miso, sake, soba and pond smelt.

Relish the local taste created by preparing dishes in the traditional way which brings out the natural flavor of the ingredients along with the fond memories of your trip.



The soba of this region, made from the best buckwheat flour and cool and clear water, has a strong fragrance and elasticity. Its smooth texture is a feature characteristic. Fitting of an area known for its soba, numerous famous soba shops can be found in the city. Try out the various soba shops and find your



#### Shinshu Suwa Miso Tendon

A tendon (tempura bowl) with crispy fried tempura using ingredients characteristic of the area, including edible wild plants and freshwater fish, topped off with a sauce created from the local Suwa specialty miso.



#### Locally-brewed Liquor

With the pure underground water of the Kirigamine Heights, the clean air, and a severely cold climate, Suwa City satisfies all of the conditions that are crucial for brewing sake. That's why five sake breweries are located in the city, each of which brews and sells Japanese sake with a deep, profound taste. In recent years, some of the breweries make unique shochu and local beer, even sweet snacks which use sake lees.

Sake Brewery Tour

Suwa is a town of sake. Five sake breweries can be found over a span of approximately 400 meters along the Koshu Highway. How about a souvenir? 10-minute walk from Kamisuwa Station, 10 minutes by car from the Suwa Interchange on the Chuo Expressway

- ●Inquiries: TEL +81-266-52-6161
- Hours open: 9:00-18:00 365 days
- Access: 15-minute walk from JR Kamisuwa Station Parking lot: 20 standard-sized cars
- Maihime (Maihime Corporation) mapC-1

#### ●Inquiries: TEL +81-266-52-0078

- Hours open: 9:00-18:00 365 days
- Access: 8-minute walk from JR Kamisuwa Station
- Parking lot: 3 standard-sized cars, 1 large-sized buses

#### Reijin (Reijin Brewing Co., Ltd.) mapC-1

- ●Inquiries: TEL +81-266-52-3121
- Business hours: Weekdays 8:30-17:00; Sundays and holidays: 10:00-15:00
- Access: 8-minute walk from JR Kamisuwa Station
- Parking lot: 6 standard-sized cars, 2 large-sized buses

#### Masumi (Miyasaka Brewing Company, Ltd.) mapD-2 Honkin (Sakenunoya Honkin Brewing Co., Ltd.) mapC-1 ●Inquiries: TEL +81-266-58-0161 Business hours: 8:30-17:30 (Closed on Saturday, Sunday and national holiday) inquiries required for details

- Access: 10-minute walk from JR Kamisuwa Station Parking lot: 2 standard-sized cars
- Yokobue (Ito Brewing Co., Ltd.) mapC-2
- Inquiries: TEL +81-266-52-0108
- Business hours: Weekdays 8:30-17:00; Sundays and holidays: 10:00-17:00
- Access: 10-minute walk from JR Kamisuwa Station
- Parking lot: 2 standard-sized cars, 2 large-sized buses



#### Hotel and Japanese-style Inn Information

● Area code +81 (266) \* In some cases, a separate bath tax may be required. \* Please note that accommodation rates are subject to change without notice. (As of January 2012)

#### Kamisuwa Onsen

■Suwa Lake Hot-spring Hotel Association (Capacity: 3,073 people) ●TEL +81-266-52-7155

RC=Room Charge,	<b>★</b> =0vernight	stay	without	meals
-----------------	---------------------	------	---------	-------

Lodging facility name	Address (Suwa City)	Telephone	Room number	Capacity	Accommodation charge (tax included)	Lodgi
ABURAYA Ryokan	3-4-16 Kogandori	52-2222	34	135	10,650-	Suwa La
INAMOTOKAN	1-8-6 Suwa	52-1123	5	7	4,000- ★	Sosen-no
Onyado KOIZUMI	1792-344 Shibusaki	58-7633	20	63	6,980-	T A K
Kamisuwa Onsen SHINYU	2-6-30 Kogandori	54-2020	47	180	8,400-	N U N
Kamisuwa Station Hotel	4-10-15 Kogandori	57-0001	100	143	S6,975- (RC)	н а м
K A M I S U W A S O	2-5-27 Kogandori	54-7705	15	40	8,970-	Hotel
KITAYAMASO	1-1 Kowata minami	52-0522	10	30	6,450-	Hote
KOGETSUKAN	9255-9 Chausuyama	52-0054	10	25	7,500-	Hotel BEN
SHIBUNOYU	3-3-24 Kogandori	52-2655	26	119	12,750-	Hotel
S U W A K O E N	1-12-7 Kogandori	52-5050	18	108	9,600-	Minshu
SUWAKO Hotel	4-1-43 Kogandori	52-2151	48	227	13,800-	RAKO H
Suwa City Hotel NARITAYA	1-14-5 Ote	52-4500	61	74	S5,820- (RC)	Ryoso

Lodging facility name	Address (Suwa City)	Telephone	Room number	Capacity	Accommodation charge (tax included)
Suwa Lakeside Hotel	2-1201-48 Takashima	53-5353	51	144	8,550- (twin)
Sosen-no-yado SUHAKU	3-2-2 Kogandori	52-2660	37	230	12,750-
T A K A N O Y U	3-8-5 Kogandori	52-1155	15	60	8,550-
N U N O H A N	3-2-9 Kogandori	52-5500	40	200	15,900-
H A M A N O Y U	3-3-10 Kogandori	58-8000	75	256	21,150-
Hotel SAGINOYU	3-2-14 Kogandori	52-0480	55	205	15,900-
Hotel BENIYA	2-7-21 Kogandori	57-1111	107	370	15,900-
Hotel BENIYA"KISEKINOYU"	2-8-9 Kogandori	57-1120	28	34	9,800-
Hotel WAKANA	1792-409 Shibusaki	58-2488	7	25	10,650-
Minshuku SUWAKO	5-13-21 Kogandori	58-4821	16	45	6,500-
RAKO HANANOI Hotel	2-1200-3 Takashima	54-0555	155	323	12,750- (twin)
Ryoso FUTABA	4-9-12 Kogandori	52-4060	9	30	10,650-

Other facilities (Capacil	ly: 1,542 people)				to Ke
Lodging facility name	Address (Suwa City)	Telephone	Room number	Capacity	Accommodation charge (tax included)
AKIZUKI Bussines Hotel CHEZ MOI	4-12-1 Kogandori	52-2217	24	28	S4,900- (RC)
KANPONOYADO SUWA	2-15-16 Owa	52-1551	36	122	8,500-
KIYOKAWASO	5-20-10 Kogandori	52-0120	8	20	4,500-
SASAYABU Ryokan	1-15-6 Kogandori	58-3543	8	20	3,500 ★
SHIKITEI	5480-2 Toyoda	53-1801	11	45	12,000-
CHISUN INN SUWA I C	2935-2 Nakasu Sakaidori	52-2811	92	226	3,800- (RC)
B&B MEGU HOUSE ZuKu	5852 Shiga	54-7127	4	10	3,150- (B&B)
Hotel SUWAKONOMORI	5481-1 Toyoda	53-1801	18	68	12,000-
Hotel YAMADA	8989 Sakuragaoka	53-0200	26	100	12,750-
Hotel LA SAISON	8737-1 Tateishi	53-6122	20	40	9,970- (RC)
Hotel LUPIA INN NANKO	3-3-4 Kogandori	52-0401	73	118	S5,800 (Free breakfast)

#### B&B=Breakfast only, RC=Room Charge, ★=Overnight stay without mea

	DOD-DIOURIGOT OTHY		3.,		9
Lodging facility name	Address (Suwa City)	Telephone	Room number	Capacity	Accommodation charge (tax included)
Minshuku AKAHIKO	3-1389 Takashima	53-4520	25	70	5,000-
Minshuku AHIRU	1-4-1 Kogandori	52-2284	9	29	3,000- ★
Minshuku SANSAIYA	2-10-25 Owa	52-7740	3	11	3,500- ★
Yado SAZANAMI	2-15-7 Yunowaki	53-5022	5	14	4,000-
Y A M A M O T O Y A	2-2-16 Ote	52-0837	5	12	10,000-
Y O U P E N H O U S E	8932-2 Takagi,Shimosuwamachi	28-9000	10	28	4,800- (B&B)
LALBA SUWAKO	2-1201-42 Takashima	78-0365	8	32	3,980- ★
Ryokan YUGIRI	1-9-9 Kogandori	52-5367	5	13	3,500-
Hotel ROUTE-INN Kamisuwa	4-9-25 Kogandori	53-0500	60	104	S6,900- (Free breakfast)
Hotel ROUTE-INN Suwa Inter	2247-1 Shiga	57-5050	114	216	S5,900- (Free breakfast)
Hotel ROUTE-INN Suwa Inter2	2940-1 Nakasu Sakaidori	57-5050	135	216	S5,900- (Free breakfast)

#### Public recreational facility (Capacity: 200 people

	L	odging	g facili	ty nam	ie		Address (Suwa City)	Telephone	Room number	Capacity	Accommodation charge (tax included)
K	0	S	Е	N	S	0	1-13-8 Kogandori	53-6611	13	52	14,700-
K	0	S	Α	N	S	0	2-4-28 Kogandori	52-2163	14	45	9,505-

narge			Lodg	ing fa	cility r	name			Address (Suwa City)	Telephone	Room number	Capacity	Accommodation charge (tax included)
700-	G	А		K	0		S	0	4-2-20 Kogandori	52-0098	14	51	11,000-
505-	S	U	W	А	K	0	S	0	5-7-7 Kogandori	58-1259	20	52	5,830-

#### **Kirigamine Heights**

#### Kowashimizu (Capacity: 280 people)

Lodging facility name	Address (Suwa City)	Telephone	Room number	Capacity	Accommodation charge (tax included)
Hütte KIRIGAMINE	Kowashimizu, Kirigamine	57-0333	18	98	6,825
Hotel KOWASHIMIZU	Kowashimizu, Kirigamine	52-1983	19	102	10,700-
Ryokan FUTABAYA	Kowashimizu, Kirigamine	52-0560	13	80	7,500-

#### ■ Ikenokurumi (Capacity: 65 people)

Lodging facility name	Address (Suwa City)	Telephone	Room number	Capacity	Accommodation charge (tax included)
Hütte CARPE DIEM	Ikenokurumi, Kirigamine	53-1663	5	20	7,500-
RYOJINBOKU	Ikenokurumi, Kirigamine	53-6883	7	17	8,300-
LOBEND Hütte	Ikenokurumi, Kirigamine	58-3504	7	28	8,400-

#### Sawatari (Capacity: 70 people)

		Lo	odgi	ng fao	cility n	ame	9			Address (Suwa City)	Telephone	Room number	Capacity	Accommodation charge (tax included)
K	N	U	L	Р	Н	ü	t	t	е	Sawatari, Kirigamine	58-5624	5	20	6,800-
Н	ü	t t	е	J	A V	/ E	L	L	E	Sawatari, Kirigamine	58-5205	13	50	8,700- (3 people per room)

#### ■ Mountain lodge (Capacity: 12 people)

Mountain lodge na	me	Address (Suwa City)	Telephone	Room number	Capacity	Accommodation charge (tax included)
OROBOKKURU Hütt		Kurumayamakata, Kirigamine	58-0573	4	12	8,400

#### Cottage (Capacity: 146 people)

Cottage name	Address (Suwa City)	Telephone	Room number	Capacity	Accommodation charge (tax included)
Kirigamine RYOZANPAKU	Kirigamine	54-0002	10	80	25,000- (10 groups)
Log cottage KIRIGAMINE	Kirigamine	54-0002	11	66	21,000- (1 building)